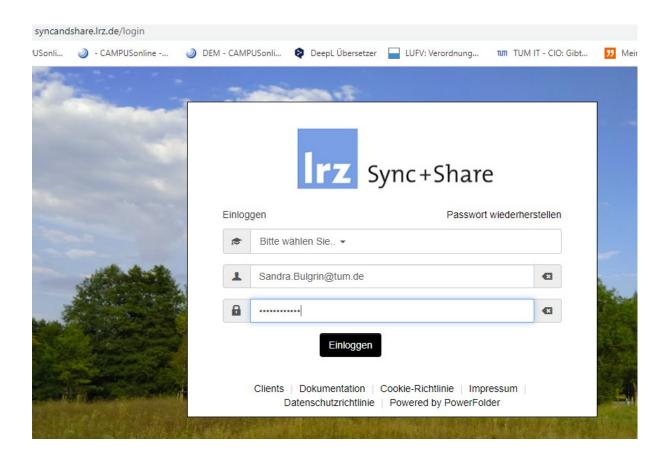
Instructions for students:

Please register with the **TUM ID** (the TUM email is also stored in TUMonline) via the program:

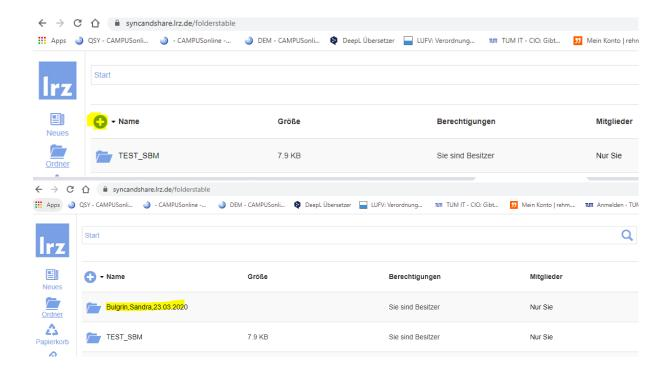
LRZ Sync+Share: Login

https://syncandshare.lrz.de ▼ Diese Seite übersetzen

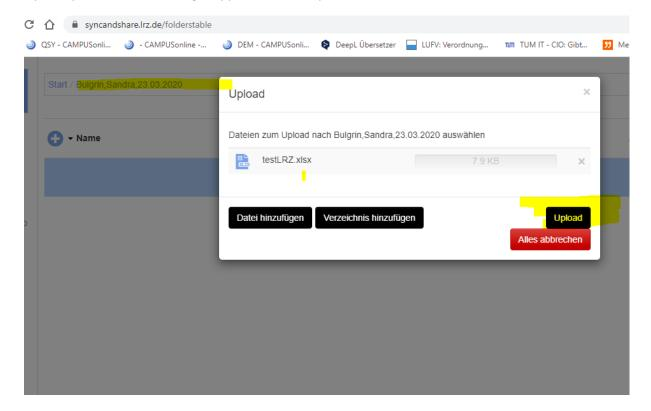
Share, sync and backup your files online.



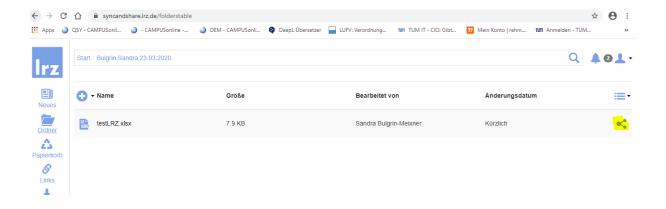
Create a folder with the plus (marked in yellow) and name it with "surname, first name, date" (e.g. Bulgrin, Sandra, 23.03.2020).



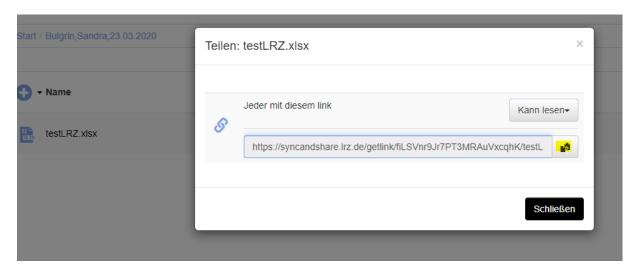
Upload your "Härtefallantrag" (Application with special circumstances) to the folder



and share.



You will receive a link



and send this link to the file, mentioning your study program, to beate.hufnagel@tum.de.

Here you can also find a guide of the LRZ (also for different platforms): https://doku.lrz.de/pages/viewpage.action?pageId=17694913